

Specification Sheet Pin-Based Double Twin Tube (4-Pin) Compact Fluorescent Lamp

Item Number 37147

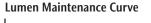
Specifications

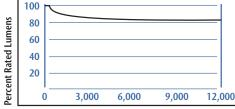
Energy Used (Watts)	26
Domestic Code	F26DTT/35/4P
Brightness (Lumens)	1800
Average Rated Hours	10,000
Life (in years)*	9.1
Light Appearance (Kelvin)	3500
CRI	82
CIE Chromaticity	x.411 <i>,</i> y.393
Efficacy (LPW)	69
Minimum Starting Temperature	15°C/5°F
Estimated Yearly Energy Cost**	\$3.13
Country of Origin	China

Physical Characteristics

Base	G24q-3
MOL	6 1/2"

Lumen Maintenance





Burning Hours

Limited Warranty

This lamp is warranted to be free from defects in material and workmanship for 2 years (based on using 3 hours per day). If the product fails during the warranty period, return defective product to retailer. Warranty terms and conditions of retailer apply. If replacement product is not available at retail store, please return product, original package and receipt to manufacturer at: 12401 McNulty Road, Philadelphia, PA 19154-1029.

Caution

Do not for use with emergency exit luminaires or lights, photocontrols or electric timers. FOR USE WITH ELECTRONIC AND DIMMING BALLASTS. Enclosed luminaire is required for outdoor use. Not for use in totally enclosed indoor luminaires. NOTE: Product may cause interference with radios, televisions, telephones, or remote controls. If interference occurs, move this product away from device or plug into another outlet.


* Based on 3 hrs./day

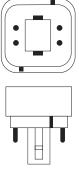
* * Based on 3 hrs./day 11¢/kWh - Cost depends on rates and use.

Contains mercury. (Hg) For more on clean up and safe disposal, visit epa.gov/CFL.

Call 1-800-999-2226 or visit www.westinghouselighting.com

Westinghouse Lighting Corporation, Philadelphia, PA 19154-1029, U.S.A. Westinghouse Lighting Corporation, a Westinghouse Electric Corporation licensee (2)" Westinghouse" and "You can be sure... if it's Westinghouse" are all registered trademarks of Westinghouse Electric Corporation





G24q-3 Base

Spectral Distribution

